E-Dimming D Driver Design and Quality EASEIC of USA



SPEC SHEET



HBP-100-48A 69210014

100W 48V 2.10A 0/1-10V Dim HBP



SELV IP67 RoHS

Features

- Universal AC input (90~305Vac)
- Designed for LED lighting applications
- Built-in 3 in 1 dimming function(0/1-10V,PWM or Resistance)
- IP67/IP65 design for indoor or outdoor installations
- These drivers operate to specification under wide temperature and electrical ranges to ensure reliability
- HBP series LED drivers for use in Class I, Division 2 hazardous location luminaires
- Cooling by free air convection
- Suitable for dry, damp, and wet location
- 5 year warranty

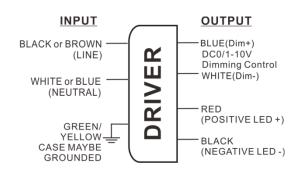
Benefits

- Applies to all indoor and outdoor LED lighting
- Helps to maximize energy savings and allows application specific light levels
- Supports majority of available dimming solutions

Product Data

Input Voltage (Vac)	Output Power (W)	Output Voltage (V)	Output Current (A)	Efficiency @Max Load and 70°C case	Max Case Temp. (℃)	Input Current (Arms)	Max Input Power (W)	THD @Max Load (%)	Power Factor @Max Load	Weight (Lbs/kgs)	Envir. Protection Rating
120	100	36-48	2.10	90.0	Life-75℃ - UL-85℃	0.97	116.4	<20%	>0.96	2.64/1.20	
230				90.0		0.51		<20%			UL damp and dry
277				91.0		0.42		<20%			

Wire Diagram



Note:

Install in accordance with National and Local Electrical Codes.

Please pay special attention to wiring installation guidelines,

Wrong wiring will cause damage to the LED driver.

Before connection the power, make sure you have access to the LED load.





SPEC SHEET

Electrical Specifications

Ordering Information							
Туре	HBP-100-48A	HBP-100-48A					
Order Code	69210014	59210014					
Full product name	E-Dimming 100W 48	E-Dimming 100W 48V 2.10A 0/1-10V Dim HBP					
Input Information							
Line Voltage	100-277Vac_rms	100-277Vac_rms					
Line Current	0.97A@120VAC	0.51A@230VAC	0.42A@277VAC				
Line Frequency	50/60Hz	50/60Hz					
Min, Mains Voltage operational	90[min]						
Max, Mains Voltage operational	305[max]	305[max]					
THD(total)	<20%						
Power Factor(PF)	>0.96						
Inrush Current(Typ.)	Cold Start 65A(twidt	Cold Start 65A(twidth=270us measured at 50% lpeak) at 230VAC					
Leakage Current(Typ.)	<0.75mA/230VAC	<0.75mA/230VAC					
Output Information							
Output voltage	36V to 48V	36V to 48V					
Output Constant Current	2.10A	2.10A					
Maximum open circuit voltage	<60V						
Output Current Ripple		2% of nominal output voltage (whichever is greater), measured at 20Mhz					
(ripple=peak to peak)	bandwidth with 0.1uf ceramic capacitor in parallel with 10uf electrolytic capacitor connected at the end of the output connector.						
Protections	Over Current, Over	Over Current, Over Voltage, Short Circuit and Open Circuit Protection for LED+ and LED-					
Ambient Temp Range	-40℃ to +70℃, 20-9	-40°C to +70°C, 20-95% RH non-condensing					
Max Case Temperature(Tc)	75 °C for Life & 85 °C	75℃ for Life & 85℃ for UL Safety					
Features							
Dimming Interface		0-10V(1-10V) Dimming 10V PWM Signal Dimming Resistance Dimming					
0-10V Dimming Specifications		250uA source current form driver, See dim curve for detail.					
IOV PWM Signal	100Hz-3KHz PWM	I00Hz-3KHz PWM					
Resistance Dimming	100Kohm variable re	100Kohm variable resistance					
Dimming range	10-100%	10-100%					
Environment & Approbation							
Environmental Protection Rating	UL damp and dry						
Agency Approbations	independent, EN6238	UL8750,UL1310, CSA-C22.2 No.250.0-08,ENEC EN61347-1,EN61347-2-13 independent, EN62384,TUV EN60950-1					
Electromagnetic Compliance	Compliance to EN55 Compliance to EN6	FCC Title 47 Part 15 Class A Compliance to EN55015,EN61000-3-2 Class C(@100% Load);en6100-3-3 Compliance to EN61000-4-2,3,4,5,6,8,11;EN61547,EN55024, light industry level(surge 2KV), criteria A					
Audible noise	<24dB Class A						

All the specifications are typical and at 25 $\,\,{}^\circ\!\!{}^\circ\!\!{}^\circ$ T case unless specified otherwise

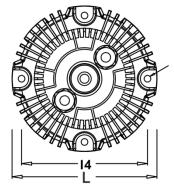


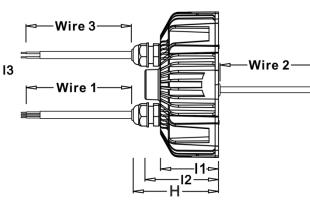


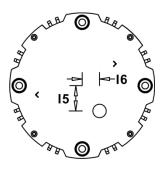
SPEC SHEET

Mechanical Specifications

Mechanical Drawing







Dimensions

	In.	mm
Case Length(L)	5.1	¢ 130
Case Height(H)	3.1	78.7
Mounting Holes(II)	2.1	53.5
Mounting Holes(12)	2.7	67.9
Mounting Holes(13)	0.24	¢6.0
Mounting Holes(I4)	4.6	116.3
Mounting Holes(I5)	1.1	27.8
Mounting Holes(16)	0.2	5
Input Wire(Wire1)	11.8	300±20
SJTW 18 AWG x 3C		
Input Wire	11.8	300±20
(Wire3 to Dimming Control)		
SJTW 18 AWG x 2C		
Output Wire(Wire2 to LED)	11.8	300±20
SJTW 18 AWG x 2C		
Overall Length	5.1	¢ 130



Easeic Inc.

27 Hall Street, Brooklyn, NY 11205 Tel.: 1-718-243-9388 Fax: 1-718-243-9403 Customer Support Customer Care:1-646-4029788 E-Mail: ny@easeic.com

Easeic Asia Limited.

Rm. 19C, Lockhart Ctr., 301- 307 Lockhart Rd.,Wan Chai, Hong Kong Tel.: 852-6955-8075 Fax: 852-6915-3639 E-Mail: info@easeic.com

Easeic Sci-tech Co., ltd.

No. 37 Huancun Xi Rd., Liangtian Industrial Area, Baiyuan District, Guangzhou, China Tel.: 86-20-8230-9676 Fax: 86-20-8230-9677 E-Mail: sales@easeic.com