E-Dimming D Driver

HBP-240-24D

E-Dimming DALI DRIVER

Design and Quality EASEIC of USA

SPEC SHEET



240W 24V 10.0A DALI Dim HBP HBP-240-24D 69324009



SELV IP67 RoHS

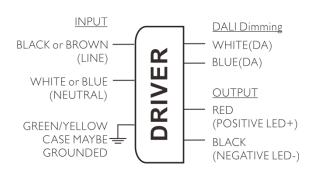
Features

- Universal AC input (90~305Vac)
- Designed for LED lighting applications
- Built-in DALI(IEC62386) dimming control protocol
- IP67/IP65 design for indoor or outdoor installations
- These drivers operate to specification under wide temperature and electrical ranges to ensure reliability
- HBP series LED drivers for use in Class I, Division 2 hazardous location luminaires
- Cooling by free air convection
- Suitable for dry, damp, and wet location
- 5 year warranty

Benefits

- Applies to all indoor and outdoor LED lighting
- Helps to maximize energy savings and allows application specific light levels
- Supports majority of available dimming solutions

Wire Diagram



Note:

Install in accordance with National and Local Electrical Codes.

Please pay special attention to wiring installation guidelines,

Wrong wiring will cause damage to the LED driver.

Before connection the power, make sure you have access to the LED load.

Product Data

Input Voltage (Vac)	Output Power (W)	Output Voltage (V)	Output Current (A)	Efficiency @Max Load and 70℃ case	Max Case Temp. (°C)	Input Current (Arms)	Max Input Power (W)	THD @Max Load (%)	Power Factor @Max Load	Weight (Lbs/kgs)	Envir. Protection Rating
120				90.0	7500	2.31		<20%			
230	240	18-24	10.0	90.0	Life-75℃ UL-85℃	1.21	277.7	<20%	>0.96	5.28/2.40	UL damp and dry
277				91.0	OL-03 C	0.99		<20%			damp and dry



SPEC SHEET

Electrical Specifications

Ordering Information						
Туре	HBP-240-24D					
Order Code	69324009					
Full product name	E-Dimming 240W 24V 10.0A DALI Dim HBP					
Input Information						
Line Voltage	100-277Vac_rms					
Line Current	2.31A@120VAC					
Line Frequency	50/60Hz					
Min, Mains Voltage operational	90[min]					
Max, Mains Voltage operational	305[max]					
THD(total)	<20%					
Power Factor(PF)	>0.96					
Inrush Current(Typ.)	Cold Start 65A(twidth=270us measured at 50% Ipeak) at 230VAC					
Leakage Current(Typ.)	<0.75mA/230VAC					
Output Information						
Output voltage	18V to 24V					
Output Constant Current	10.0A					
Maximum open circuit voltage	<60V					
Output Current Ripple	2% of nominal output voltage (whichever is greater),measured at 20Mhz					
(ripple=peak to peak)	bandwidth with 0.1uf ceramic capacitor in parallel with 10uf electrolytic capacitor connected at the end of the output connector.					
Protections	Over Current, Over Voltage, Short Circuit and Open Circuit Protection for LED+ and LED-					
Ambient Temp Range	-40 °C to +70 °C, 20-95% RH non-condensing					
Max Case Temperature(Tc)	75℃ for Life & 85℃ for UL Safety					
Features						
Dimming Interface	DALI(IEC62386)					
0-10V Dimming Specifications	Sink Current <2mA					
Dimming range	0-100%					
Environment & Approbation						
Environmental Protection Rating	UL damp and dry					
Agency Approbations	UL8750,UL1310, CSA-C22.2 No.250.0-08,ENEC EN61347-1,EN61347-2-13 independent, EN62384,TUV EN60950-1					
Electromagnetic Compliance	FCC Title 47 Part 15 Class A Compliance to EN55015,EN61000-3-2 Class C(@100% Load);en6100-3-3 Compliance to EN61000-4-2,3,4,5,6,8,11;EN61547,EN55024, light industry level(surge 2KV), criteria A					
Audible noise	<24dB Class A					

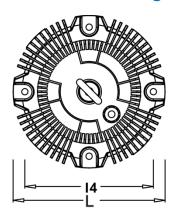


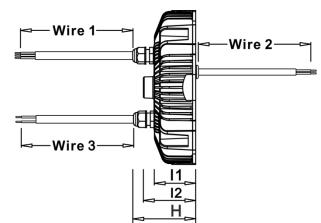


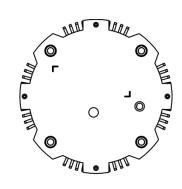
SPEC SHEET

Mechanical Specifications

Mechanical Drawing







Dimensions

	1	
	In.	mm
Case Length(L)	7.5	⊄ 191. 5
Case Height(H)	3.0	76.5
Mounting Holes(II)	2.0	52.0
Mounting Holes(I2)	2.6	66.0
Mounting Holes(I3)	0.3	⊄8.0
Mounting Holes(I4)	6.4	162
Input Wire(Wire I)	11.8	300±20
SJTW 18 AWG x 3C		
Input Wire	11.8	300±20
(Wire3 to Dimming Control)		
SJTW 18 AWG x 2C		
Output Wire(Wire2)	11.8	300±20
SJTW 14 AWG x 2C		
Overall Length	7.5	¢ 191. 5